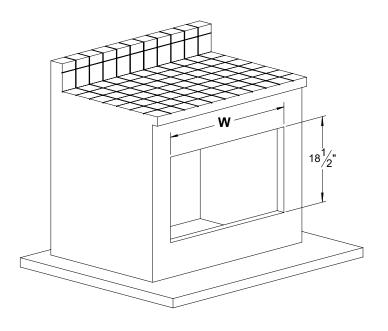
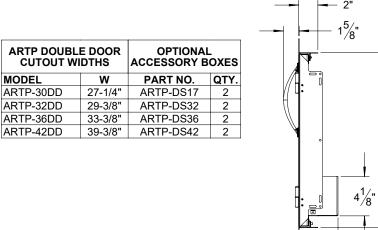
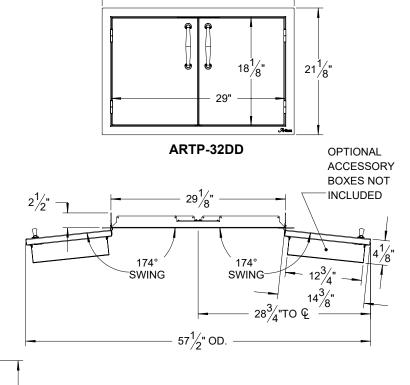


COUNTER FRONT CUTOUT REQUIREMENTS







32"

PROFILE APPLICABLE TO ALL DOUBLE SIDED DOORS.



SOLE PROPERTY OF SUPERIOR EQUIPMENT SOLUTIONS INC. ANY REPRODUCTION IN PART OR AS A WHOLE WITHOUT WRITTEN PERMISSION FROM SUPERIOR EQUIPMENT SOLUTIONS, INC. IS PROHIBITED.

DRAWN BY: ADRIAN CRISCI	
LAST SAVED: 1/28/2020 11:58:21	۸٨

PROJECT TITLE:
ARTP DOORS

41/8"

18 1/4"

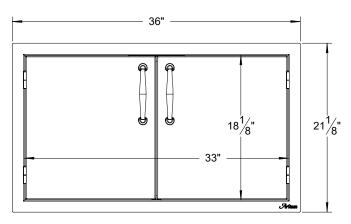
DRAWING TITLE:
ARTP DOUBLE DOORS SPECIFICATIONS

DRAWING NO.:

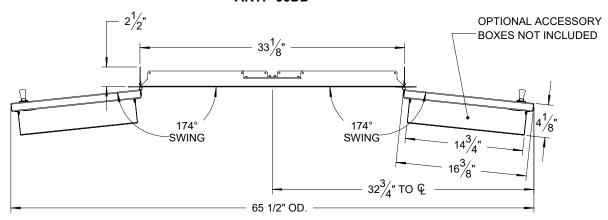
ARTP DOUBLE DOORS

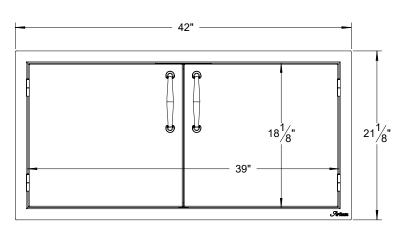
SPEC SHEET

SHEET 1 OF 2

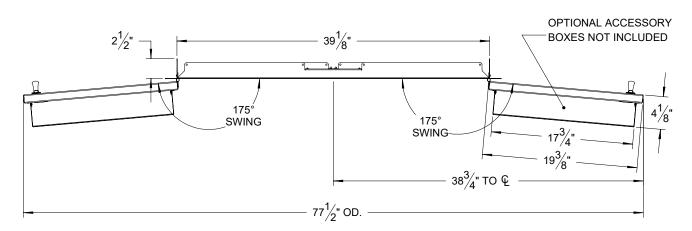


ARTP-36DD





ARTP-42DD



DRAWN BY: ADRIAN CRISCI

PROJECT TITLE: **ARTP DOORS**

DRAWING TITLE: ARTP DOUBLE DOORS SPECIFICATIONS DRAWING NO.: ARTP DOUBLE DOORS SPEC SHEET

SHEET 2 OF 2