DELTA HEAT COLLECTION





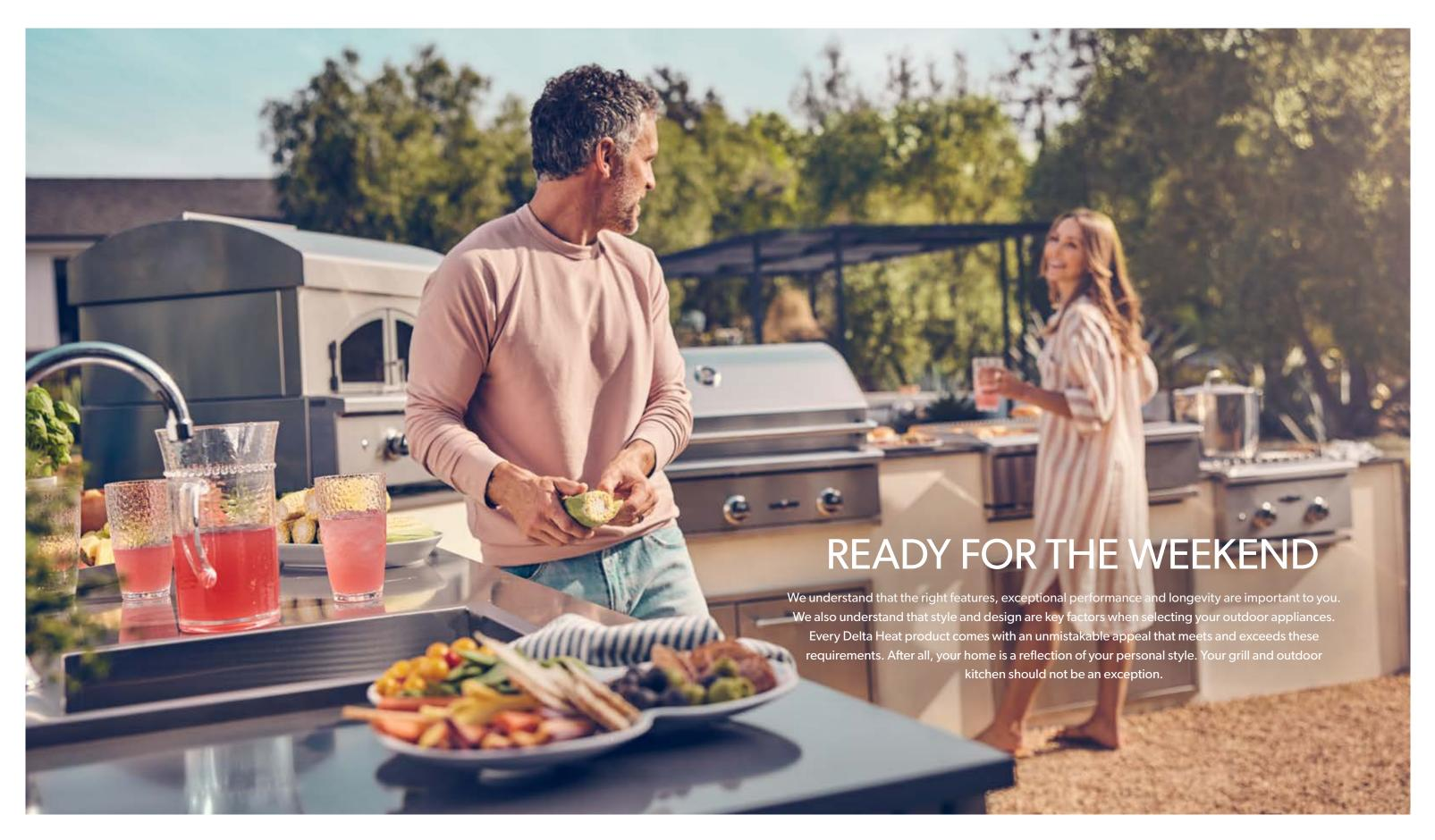




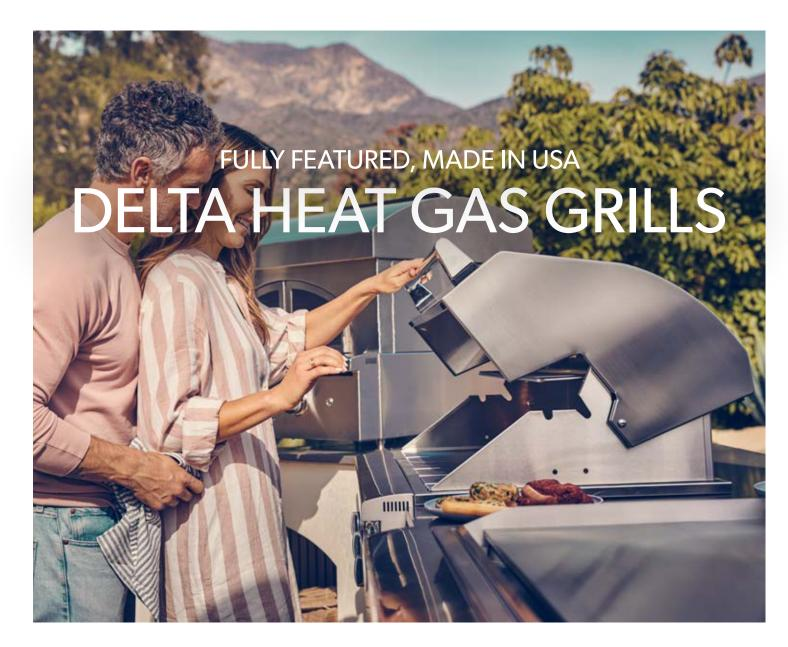
DELTA HEAT COLLECTION

Ready for the Weekend	4
Delta Heat Gas Grills	6
Color Edition	10
- eppanyaki	12
Power Burner	13
iide Burner	14
Drop-In Side Burner	15
Grill Accessories	16
Pizza Oven	18
Access Doors and Drawers	20
Cutout Dimensions	22









THE RIGHT GRILL FOR YOU

Delta Heat grills are fully featured and exceptionally built. Ready to go with everything you need to master the art of grilling. Available in three sizes (26", 32", and 38") to suit your outdoor kitchen project. Every grill is the beneficiary of decades of engineering and design expertise. Grill with style and confidence. Your family and friends will appreciate the difference.

Delta Heat grills are designed and manufactured in Southern California from the highest quality 304 stainless steel. Equipped with high performance 18 gauge stainless steel U-burners that work in conjunction with ceramic briquettes to delivery intense, controllable heat.



DHBQ38RS

Standard Features

- 304 stainless steel with seamless welded construction, sleek high-polished accents
- Double-lined hood for maximum strength and durability
- 18 gauge stainless steel U-Burners and ceramic briquettes distribute direct and radiant heat more evenly across the cooking surface
- Stainless steel cooking grates
- Decorative blue LED lights illuminate the control knobs turning your grill into the main attraction
- Interior halogen lights illuminate the main cooking surface for nighttime grilling
- Over-sized warming/cooking rack
- Designed and manufactured in Southern California





LED Control Panel LightsDecorative control panel illumination



Premium Cooking SystemPowerful direct and radiant heat



High Polished AccentsA luxurious refinement to your grill



Temperature GaugeMoniter internal ambient temperature



Easy to Open Hood AssistReduced weight when opening



Charcoal Tray (optional accessory)
Lump charcoal or wood made easy

♦> DOMETIC

SELECT YOUR MODEL





DELTA HEAT 26

26 inch outdoor gas grill

DHBQ26G-D	(2) Main Burners
POWER	Electrical Supply 120V, 60Hz, 4A
REQUIREMENTS	Electrical Service 15 amp dedicated circuit
	Power Cord Length 5 feet
	Receptacle 3 prong grounding plug
GAS	Natural Gas or Liquid Propane
REQUIREMENTS	Gas Supply 3/4" ID line
	Gas Inlet 1/2" NPT female
	Total BTU 31,000
CLEARANCE	Combustible Requires Insulating Jacket and
REQUIREMENTS	Minimum 12" all around
	Non-Combustible Minimum 3" from back,
	Minimum 6" on sides
ситоит	Opening Width 24.50 inch
	Opening Height 9.50 inch
DIMENSIONS	

DELTA HEAT 32

32 inch outdoor gas grill

	· 9····
DHBQ32G-D	(3) Main Burners
DHBQ32R-D	(3) Main Burners and Rotisserie
DHBQ32RS-D	(2) Main Burner, (1) Sear Burner and Rotisserie
POWER	Electrical Supply 120V, 60Hz, 4A
REQUIREMENTS	Electrical Service 15 amp dedicated circuit
	Power Cord Length 5 feet
	Receptacle 3 prong grounding plug
GAS	Natural Gas or Liquid Propane
REQUIREMENTS	Gas Supply 3/4" ID line
	Gas Inlet 1/2" NPT female
	Total BTU 46,500-59,500
CLEARANCE	Combustible Requires Insulating Jacket and
REQUIREMENTS	Minimum 12" all around
	Non-Combustible Minimum 3" from back,
	Minimum 6" on sides
ситоит	Opening Width 30.50 inch
DIMENSIONS	Opening Height 9.50 inch
J	Opening Depth 19.75 inch
	• • •



DELTA HEAT 38

38 inch outdoor gas grill

DHBQ38G-D DHBQ38R-D DHBQ38RS-D	(3) Main Burners (3) Main Burners and Rotisserie (2) Main Burner, (1) Sear Burner and Rotisserie
POWER REQUIREMENTS	Electrical Supply 120V, 60Hz, 4A Electrical Service 15 amp dedicated circuit Power Cord Length 5 feet Receptacle 3 prong grounding plug
GAS REQUIREMENTS	Natural Gas or Liquid Propane Gas Supply 3/4" ID line Gas Inlet 1/2" NPT female Total BTU 46,500-59,500
CLEARANCE REQUIREMENTS	Combustible Requires Insulating Jacket and Minimum 12" all around Non-Combustible Minimum 3" from back, Minimum 6" on sides
CUTOUT DIMENSIONS	Opening Width 36.50 inch Opening Height 9.50 inch Opening Depth 19.75 inch





COLOR EDITION







32 inch outdoor gas grill

32 inch outdoor gas grill	
DHBQ32R-W DHBQ32RS-W	(3) Main Burners and Rotisserie (2) Main Burner, (1) Sear Burner and rotisserie
POWER REQUIREMENTS	Electrical Supply 120V, 60Hz, 4A Electrical Service 15 amp dedicated circuit Power Cord Length 5 feet Receptacle 3 prong grounding plug
GAS REQUIREMENTS	Natural Gas or Liquid Propane Gas Supply 3/4" ID line Gas Inlet 1/2" NPT female Total BTU 46,500-59,500
CLEARANCE REQUIREMENTS	Combustible Requires Insulating Jacket and Minimum 12" all around Non-Combustible Minimum 3" from back, Minimum 6" on sides
CUTOUT DIMENSIONS	Opening Width 30.50 inch Opening Height 9.50 inch Opening Depth 19.75 inch

DELTA HEAT 38 WHITE

38 inch outdoor gas grill

DHBQ38R-W	(3) Main Burners and Rotisserie
DHBQ38RS-W	(2) Main Burner, (1) Sear Burner and rotisserie
POWER	Electrical Supply 120V, 60Hz, 4A
REQUIREMENTS	Electrical Service 15 amp dedicated circuit Power Cord Length 5 feet
	Receptacle 3 prong grounding plug
GAS	Natural Gas or Liquid Propane
REQUIREMENTS	Gas Supply 3/4" ID line
	Gas Inlet 1/2" NPT female
	Total BTU 46,500-59,500
CLEARANCE	Combustible Requires Insulating Jacket and
REQUIREMENTS	Minimum 12" all around
	Non-Combustible Minimum 3" from back,
	Minimum 6" on sides
СИТОИТ	Opening Width 36.50 inch
DIMENSIONS	Opening Height 9.50 inch
	Opening Depth 19.75 inch



DELTA HEAT 32 BLACK

32 inch outdoor gas grill

DHBQ32R-K	(3) Main Burners and Rotisserie
DHBQ32RS-K	(2) Main Burner, (1) Sear Burner and rotisserie
POWER	Electrical Supply 120V, 60Hz, 4A
REQUIREMENTS	Electrical Service 15 amp dedicated circuit Power Cord Length 5 feet
	Receptacle 3 prong grounding plug
GAS	Natural Gas or Liquid Propane
REQUIREMENTS	Gas Supply 3/4" ID line
	Gas Inlet 1/2" NPT female
	Total BTU 46,500-59,500
CLEARANCE	Combustible Requires Insulating Jacket and
REQUIREMENTS	Minimum 12" all around
	Non-Combustible Minimum 3" from back,
	Minimum 6" on sides
ситоит	Opening Width 30.50 inch
DIMENSIONS	Opening Height 9.50 inch
	Opening Depth 19.75 inch



DELTA HEAT 38 BLACK

38 inch outdoor gas grill

DHBQ38R-K	(3) Main Burners and Rotisserie
DHBQ38RS-K	(2) Main Burner, (1) Sear Burner and rotisserie
POWER	Electrical Supply 120V, 60Hz, 4A
REQUIREMENTS	Electrical Service 15 amp dedicated circuit
	Power Cord Length 5 feet
	Receptacle 3 prong grounding plug
GAS	Natural Gas or Liquid Propane
REQUIREMENTS	Gas Supply 3/4" ID line
	Gas Inlet 1/2" NPT female
	Total BTU 46,500-59,500
CLEARANCE	Combustible Requires Insulating Jacket and
REQUIREMENTS	Minimum 12" all around
	Non-Combustible Minimum 3" from back,
	Minimum 6" on sides
ситоит	Opening Width 36.50 inch
DIMENSIONS	Opening Height 9.50 inch



COOKING ACCESSORIES

COMPLETE YOUR OUTDOOR KITCHEN









Built-in outdoor teppanyaki flat top griddle, 32 inch

- LED control panel lights
- 304 stainless steel construction
- Two 18 gauge stainless steel U-burners (Total of 37,000 BTU's)
- Solid 5/16 stainless steel griddle surface
- Easy to clean, removable trough
- Stainless steel top cover
- 9V electronic ignition



DHTG32 Stainless Control Panel
DHTG32-W White Control Panel
DHTG32-K Black Control Panel

POWER REQUIREMENTS Electrical Supply 120V, 60Hz, 4A Electrical Service 15 amp dedicated circuit

 $\textbf{Power Cord Length} \ 5 \ \text{feet}$

Receptacle 3 prong grounding plug

GAS REQUIREMENTS Natural Gas or Liquid Propane Gas Supply 3/4" ID line Gas Inlet 1/2" NPT female

Total BTU 37,000

CLEARANCE REQUIREMENTS $\textbf{Combustible} \ \mathsf{Requires} \ \mathsf{Insulating} \ \mathsf{Jacket} \ \mathsf{and}$

Minimum 12" all around

 $\textbf{Non-Combustible} \ \ \text{Minimum 12" all around}$

CUTOUT DIMENSIONS

Opening Width 30.50 inch Opening Height 9.50 inch Opening Depth 19.75 inch











Power Burner

22 inch high output oudoor gas burner

- LED control panel lights
- 304 stainless steel construction
- 60,000 BTU dual ring cast brass burner
- Stainless steel grate with removable wok ring
- Stainless steel top cover
- 9V electronic ignition
- Griddle plate accessory available (Model DHGP18)

DHPW22 Stainless Control Panel
DHPW22-W White Control Panel
DHPW22-K Black Control Panel

POWER REQUIREMENTS

Electrical Supply 120V, 60Hz, 2.2A **Electrical Service** 15 amp dedicated circuit

Power Cord Length 5 feet

Receptacle 3 prong grounding plug

GAS REQUIREMENTS Natural Gas or Liquid Propane Gas Supply 3/4" ID line Gas Inlet 1/2" NPT female

Total BTU 60,000

CLEARANCE REQUIREMENTS **Combustible** Requires Insulating Jacket and Minimum 12" all around

Non-Combustible Minimum 12" all around

CUTOUT DIMENSIONS

Opening Width 19.50 inch Opening Height 11.50 inch Opening Depth 20.75 inch



COOKING ACCESSORIES

HIGH PERFORMANCE OUTDOOR BURNERS









Double Side Burners

Built-in outdoor double side burners

- LED control panel lights
- 304 stainless steel construction
- Two 15,500 BTU sealed burners
- 9V electronic ignition
- Stainless steel top cover
- Made in USA

Stainless Control Panel White Control Panel Black Control Panel
Electrical Supply 9VDC Battery operated
Natural Gas or Liquid Propane Gas Supply 3/4" ID line Gas Inlet 1/2" NPT female Total BTU 27,000
Combustible/Non-Combustible Minimum 12" all around
Opening Width 10.625 inch Opening Height 7.25 inch Opening Depth 19.75 inch



Drop-In Side Burner

Built-in outdoor side burner

- Drop-in model
- 304 stainless steel construction
- 13,500 BTU sealed burner
- Battery powered electronic ignition
- Stainless steel top cover
- Made in USA

GENERAL	Model DHSB1D-C
POWER REQUIREMENTS	Electrical Supply 1.5 VDC Battery operated
GAS REQUIREMENTS	Natural Gas or Liquid Propane Gas Supply 3/4" ID line Gas Inlet 1/2" NPT female Total BTU 13,500
CLEARANCE REQUIREMENTS	Combustible/Non-Combustible Minimum 12" all around
CUTOUT DIMENSIONS	Opening Width 10.625 inch Opening Height N/A Opening Depth 16.25 inch
	Opening Deptil 10.23 mcn



^> DOMETIC

FREESTANDING GRILL BASES



26 Inch Pedastal Grill Base

26 inch freestanding outdoor grill pedestal base

The 26 inch outdoor grill base offers a freestanding solution for Dometic Delta Heat Gas Grills



38 Inch Grill Base

32 inch freestanding outdoor grill base

The 38 inch outdoor grill base offers a freestanding solution for Dometic Delta Heat Gas Grills



32 Inch Grill Base

32 inch freestanding outdoor grill base

The 32 inch outdoor grill base offers a freestanding solution for Dometic Delta Heat Gas Grills



Griddle Plate

Accessory for gas grill or power burner

Double your cook surface options by adding our griddle plate for a sleek, flat cooktop.

VENTILATION

Vent Hood

Available in 36", 48", 60", blower motor sold separately

Safely remove excess smoke, odors, and grease to protect your outdoor kitchen area and guests. Our high-performance ventilation hoods draw heat, steam, and grease away from your cooking area. Seamless design complements our grills and accessories. Available in 36 inch, 48 inch and 60 inch sizes.

- Easy to remove, dishwasher safe stainless steel baffle filters
- 3-speed ventilator control
- 2 halogen lamps with dual settings
- Seamless welded construction with high-polished accents
- Internal blower motor (model TEVI-120I) sold separately



GRILL ACCESSORIES



Insulation Jacket

For combustible installations

If you plan on installing your grill near any combustible materials, an insulating jacket is required to keep you, your friends, and your family safe. Available for all Gas Grills and Cooking Accessories.



Vinyl Cover

Available for built-in or freestanding

For all grills in both built-in and freestanding configurations. Also availble for cooking accessories including the Power Burner and Teppanyaki Griddle.

17

PIZZA OVEN

Elevate Pizza Night



Pizza Oven

30 inch countertop dual burner oven

GENERAL	Model DHPO30F
POWER REQUIREMENTS	Electrical Supply 120V, 60Hz, 5.04A Electrical Service 15 amp dedicated circuit Power Cord Length 5 feet Receptacle 3 prong grounding plug
OVERALL DIMENSIONS	Opening Width 30 inch Opening Height 28 - 29 inch Opening Depth 32.50 inch



Pizza Oven

30 inch built-in dual burner oven

GENERAL	Model DHPO30BI
POWER REQUIREMENTS	Electrical Supply 120V, 60Hz, 5.04A Electrical Service 15 amp dedicated circuit Power Cord Length 5 feet Receptacle 3 prong grounding plug
CUTOUT DIMENSIONS	Opening Width 32.50 inch Opening Height 28.19 - 29.19 inch Opening Depth 28.50 inch





^> DOMETIC



STORAGE AND BAR ACCESSORIES



Single Access Door

Available in horizontal (24in) or vertical (16in, 18in)

- 304 Stainless steel construction
- Adjustable European hinges
- Available in left or right hinged variations



Storage Drawers

Available in 13 inch double drawers

- 304 Stainless Steel construction
- One-piece 18 gauge frame
- Full extension heavy duty drawer slides
- Two drawer configurations



Double Access Doors

Available in 26in, 30in, 32in, 36in, 38in)

- 304 Stainless Steel construction
- One-piece 18 gauge frame
- Adjustable European hinges



Door and Drawer Combo

Available in 30in or 36in

- 304 Stainless Steel construction
- One-piece 18 gauge frame
- Adjustable European hinges
- Full extension heavy duty drawer slides
- Two drawer, one door configurations



Trash Drawer

18 in available in compact or tall versions


- Tall version available in single or double trash can configurations
- Compact 20 inch model will accommodate trash or LP tank
- 304 Stainless Steel construction
- Trash Chute available (DHTC)



Drop-In Sink

15in outdoor sink

- Seamless welded 304 Stainless Steel construction
- Large basin accommodates oversized items
- 2 inch stainless steel basket drain
- Cold faucet included



Paper Towel Holder

15 in outdoor storage compartment

- 304 Stainless Steel construction
- One-piece 18 gauge frame
- Swing down access compartment provides easy access



Drop-In Cooler

15in wide stainless ice bin

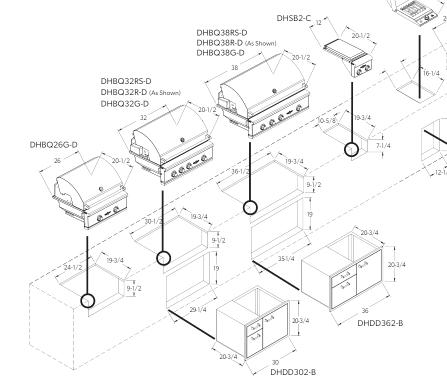
- Seamless welded 304 Stainless Steel construction
- Insulated lid with gasket seal
- 20in depth for increased capacity
- Brass drain with plug
- Heavy duty hinges



CUTOUT DIMENSIONS

Allow minimum of 3" clearance from the grill's rear edge (3.75" from cutout) to the backsplash to allow hood to fully open.

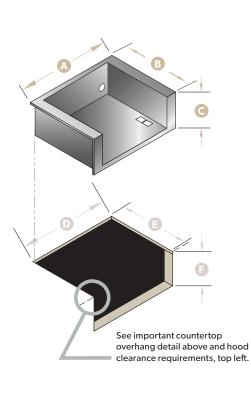
Rotisserie Motor can be installed either on the right hand side or left hand side.



INSULATING JACKETS

- Stainless steel construction
- Polished stainless steel trim
- For installation in combustible construction

MODEL NUMBER	OVERALL DIMENSIONS			CUTOUT DIMENSIONS		
	A WIDTH	B DEPTH	G HEIGHT	WIDTH	E DEPTH	F HEIGHT
DHIJ22	25-7/8"	23-1/2"	13"	24"	22-1/2"	12-1/2"
DHIJ26	30-7/8"	22-1/4"	11"	29"	21-1/2"	10-1/2"
DHIJ32	36-7/8"	22-1/4"	11"	35"	21-1/2"	10-1/2"
DHIJ38	42-7/8"	22-1/4"	11"	41"	21-1/2"	10-1/2"

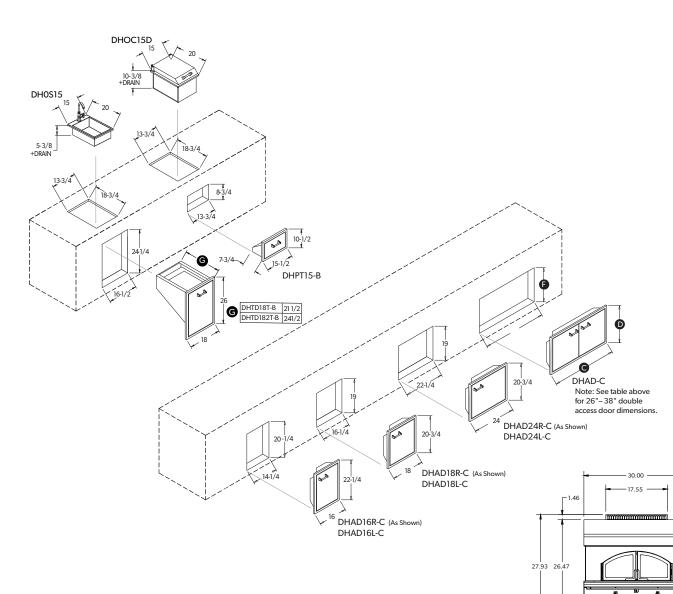


COUNTERTOP OVERHANG

Note: Required to ensure a flush fit of all grills and cooking accessories (excluding the drop-in single side burner).

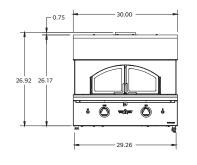
DHTG32 > 32

DHSD132-B



*DHAD-C - DOUBLE ACCESS DOORS

MODEL NUMBER	OVERALL D	IMENSIONS	CUTOUT DIMENSIONS		
MODEL NOMBER	© WIDTH	D HEIGHT	∃ WIDTH	E HEIGHT	
DHAD26-C	26	20 3/4	24 1/4	19	
DHAD30-C	30	20 3/4	28 1/4	19	
DHAD32-C	32	20 3/4	30 1/4	19	
DHAD36-C	36	20 3/4	341/4	19	
DHAD38-C	38	20 3/4	36 1/4	19	



DHPO30F-(L/N)

